

TECHNICAL SPECIFICATIONS

TMF GLS 55

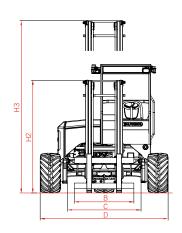
LIFETIME EXCELLENCE

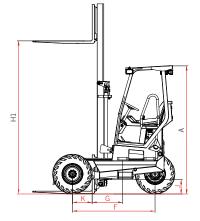




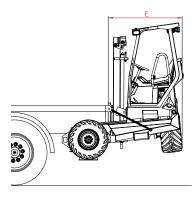
TECHNICAL SPECIFICATIONS

	MODEL	GLS 55
	TYPE	Standard
1	CAPACITY @ 24" LOAD CENTER	5500 lbs
2	DIESEL ENGINE	56 hp
2a	EPA ENGINE EMISSION COMPLIANCE	Tier 4 Final
3	MAXIMUM ENGINE RPM	2700 rpm
4	ELECTRICAL SYSTEM	12 Volt
5	DRIVE WHEELS	3
6	STEERING	Hydrostatic
7	TIRE TYPE FRONT: TRACTOR GRIP	31 x 15.5 - 15 8 PLY
7	TIRE TYPE REAR: TRACTOR GRIP	31 x 15.5 - 15 8 PLY
8	TIRE OUTSIDE DIAMETER	31"
9	TIRE WIDTH	15 1/2"
10	MAXIMUM SPEED	7 mph
11	MAXIMUM GRADABILITY	30%
12	TURNING RADIUS	76"
13	UNLADEN WEIGHT	5925 lbs 6040 lbs
14	WORKING PRESSURE FOR ATTACHMENTS	3000 psi
15	TILT OF MAST (FORWARD / BACK)	10°/8°
16	SIDESHIFT	6"
17	FORK SECTION: PALLET BRICK & BLOCK LUMBER	45" x 4" x 1 3/4" 48" x 2" x 2" 48" x 6" x 2"
18	MAST CARRIAGE TRAVEL	31"
19	COUNTERWEIGHTS	No
A	HEIGHT TO TOP OF CANOPY	101"
В	FORK CARRIAGE WIDTH (CLASS)	47 1/4" (CLASS III AT CLASS IV SPREAD)
С	FRAME OPENING	58"
D	OVERALL WIDTH	101 1/2"
Е	OVERHANG	60"
F	WHEEL BASE	65 1/2"
G	C. OF G. FROM FORK FACE	18 3/4"
H1	LIFT HEIGHT	120" 144"
H2	MAST HEIGHT COLLAPSED	88 3/4" 100 3/4"
H3	MAST HEIGHT RAISED	148 3/4" 172 3/4"
J	GROUND CLEARANCE	11"
K	FACE OF FORK TO CENTER OF FRONT TIRE	15"
L	ANSI STANDARD	B56.14





Weights will change depending on wheel and fork options. Weights listed do not include forks or accessories.



PALFINGER.COM