

PCC 57.002 | PCC 71.002 | PCC 115.002

# THE SOLUTION FOR DEMANDING SITUATIONS



## AREAS OF APPLICATION FOR THE PALFINGER CRAWLER CRANE

- Industrial- & Indoor applications
- Urban application areas
- Off-road applications
- Construction sites

The PALFINGER crawler crane is an all-rounder for a variety of different areas of operation.

The special feature of this crane is on one hand its exceptional cross-country mobility – the crawler chassis, its powerful drive and its extra ground clearance allows the use on difficult terrain.

On the other hand, this crawler crane stands out with its compact dimensions and its areas of operation under limited space conditions. This facilitates working in urban spaces or in industrial environment like for example in production halls.







#### **CONSTRUCTION SITES**

On construction sites, the PCC crawler crane impresses with long reaches and individual positioning options.

Its flexible crane geometry makes difficult lifting operations possible.




### THE STRENGTHS OF THE PALFINGER CRAWLER CRANE

The PALFINGER Crawler Crane is a pioneer product for difficult applications.

It can crawl into and out of a container all by itself. The crane module without the crawler can move by using the stabilizers and therefore it is perfectly suited in constricted city centres (e.g. for low passages and entrances).

The crane and the crawler can also be controlled and transported separately.



#### **Compact dimensions**

- small passage width (1.9–2.1 m)
- low passage height (with crawler 2.8–3.66 m / without crawler 2.1–2.36 m)
- short length (5.9–7.45 m)

#### Possible crane applications

- 360° stability at 100% lifting capacity
- winch concept adapted to the crane size (e.g. PK 115.002 with 3.5-metric-ton winch and from 1 to 4 falls)
- load can also be moved with the boom system in addition to the cable winch (telescoping out and in, lifting and lowering)
- "Pick and carry" mode possible



#### Good all-terrain mobility

- good ground clearance (200–275 mm)
- climbing capability up to 60%
- ramp angle at front and rear 17°

#### Optimum indoor application

- thanks to separate E-power pack
- thanks to screw-on floor protectors (plastic plates)

#### Example of a shifting operation in a longitudinal direction:



#### What is shifting?

- shifting means to move the unit by solely using the stabilizer outriggers
- it enables the crane to pass through openings without its crawler chassis when headroom is minimal or enables the crane unit to be loaded into a container
- shifting is possible with the crawler chassis coupled and decoupled

#### High degree of manoeuvrability

- by turning the crawler chassis on the stand
- by longitudinal and lateral shifting / with and without crawler
- by excellent precision control ability



#### Heavy-duty all-terrain stabilizers

- slope gradients of up to 8° can be compensated for (levelled out) while maintaining 100% lifting capacity
- crane can be loaded onto a truck using its own stabilizers
- optimum lifting capacity using continuous monitored lateral and longitudinal outriggers

#### Can be separated for transport and crane use

- crane module can be separated from crawler using its own stabilizers
- weight of crane module ≈ 25 t (PCC 115002 with jib and cable winch)
- weight of crawler module ≈ 10 t (PCC 115002 with full tanks)
- no special permits required for road transport
- crane module can also be used as a 'stand-alone' piece of equipment
- the separation function is electronically monitored but can also be blocked by means of a key-operated switch



#### Crane module can be used on the crawler and on a truck

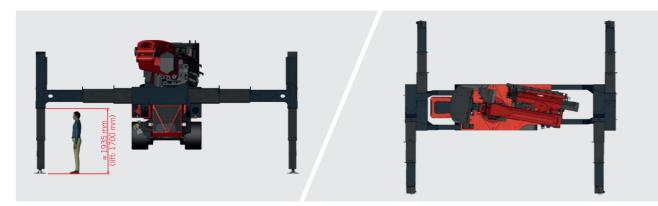
- the transport truck can also be used as the crane carrier vehicle
- greater utilisation certainty thanks to dual usability on the crawler and on a truck



#### Turnkey unit

- everything from a single source
- reduction in communication interfaces because the complete unit is supplied directly ex-works
- training and handover in the factory

#### **HIGHLIGHTS CRANE MODULE**



#### Telescopic stabilizers

- simple stabilization of the unit through single-lever operation unit is automatically stabilised and levelled out

#### 'H'-shaped stabilization frame

• convenient control of the stabilizers by means of radio remote control • 'H'-shaped stabilization frame for optimum stabilizer positioning and lifting capacity in confined spaces



#### Optional removable counterweight

- lization or where stabilizer extension is reduced
- counterweight can be incorporated and removed independently without an external lifting device

#### PALCOM P7 radio remote control

- can be used for extended periods thanks to the battery's long service life (up to 12 hours)
- long battery service life because of charging station with refresh



#### Pick + Carry

• greater flexibility in operation through movement with lifted loads

- enables larger loads to be lifted during operation without stabicolour display with intuitive menu



#### Full geometry control (including the extensions)

- best utilisation of the lifting capacity on the fly jib thanks to continuous geometry measurement on the boom system (DPSC – Dual Power System Continuous)
- optimum utilisation of the stability thanks to calculation of all centres of gravity




#### P-Fold

- P-Fold is a PALFINGER assistance system
- it makes folding and unfolding an easy job for the operator



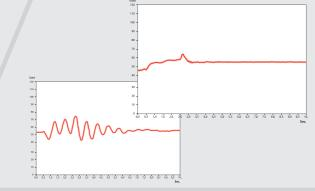
#### RTC — Rope Tension Control

- the new RTC system is an automatic rope tensioning device that helps to fold and unfold the crane
- this innovation will significantly shorten the set-up time



#### SRC — Synchronised Rope Control

- the SRC system maintains a constant distance between the pulley head and the hook block
- this not only ensures a high level of comfort for the user, but also makes the operation much more efficient



#### AOS - Active Oscillation Suppression

- eliminates oscillations that occur during crane operation
- 'Rebound' caused by rapid deceleration or a change of load is avoided
- the result is a significant increase in safety in crane operation for operator, loads and surrounding areas

#### **HIGHLIGHTS CRAWLER MODULE**



#### Robust undercarriage design

• durability thanks to robust design and the use of high-quality undercarriage components

#### Wider track

• optional, fixed wider track for greater lateral stability when moving on a slope and operating the crane without stabilizers




#### 3-grouser steel base plates


- minimal wear thanks to rolled high-performance steel profiles with optimum surface hardness
- further designs available on request



#### Non-marking PU plates

- optional non-marking PU floor protectors for driving on sensitive floors/surfaces
- available in a screw-on design and as coated steel floor plates







#### Diesel engines

- diesel engines: 74kW / 110kW with Euro IV and Tier4 final
- diesel particulate filter optionally available

#### Performance-controlled hydraulic pumps and speed-controlled hydraulic motors for traction drive

• high-precision control ability and sufficient power reserves for every application



#### Separate remote control

 separate remote control for different tasks with the crawler module when the crane module is uncoupled

#### Safety

• crane and crawler drive are designed for safe operation with a workman basket in accordance with EN280 and EN13849 pld

#### PRODUCT OVERVIEW & LIFTING CAPACITIES

PCC 115.002

PCC 71.002

#### PCC 57.002









≈ 31.5 t (G extension)





#### **Technical specifications** EN 12999 HC1 HD5/S1

Max. lifting moment 104.4 mt / 1023.9 kNm Max. lifting capacity 30,000 kg / 294.3 kN Max. reach of crane 23.1 m continuous Slewing angle

9.0 mt / 88.3 kNm Slewing torque (2 gears) Stabilization width (standard/max.) 7.6 m x 9 m Max. total width 2.1 m Total weight (standard) ≈ 33 t

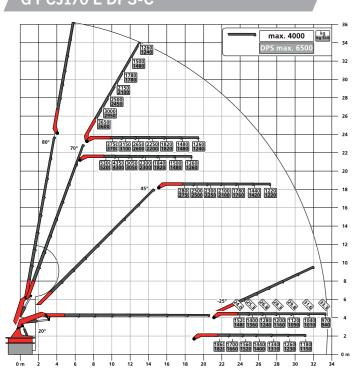
#### **Technical specifications** EN 12999 HC1 HD5/S1

Max. lifting moment 67.8 mt / 665.1 kNm Max. lifting capacity 22000 kg / 215.8 kN Max. reach of crane 21.4 m continuous Slewing angle Slewing torque (2 gears) 7.3 mt / 71.7 kNm Stabilization width (standard/max.) 7.6 m x 9 m Max. total width 2.1 m

#### **Technical specifications** EN 12999 HC1 HD5/S1

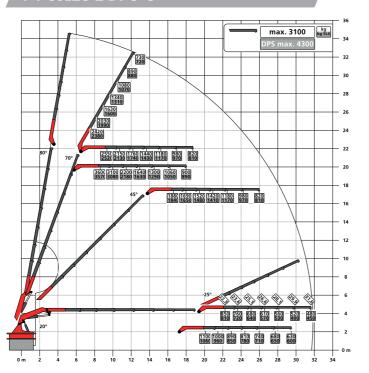
Max. lifting moment	52.7 mt / 516.6 kNm
Max. lifting capacity	18,200 kg / 178.5 kN
Max. reach of crane	21.5 m
Slewing angle	continuous
Slewing torque (2 gears)	5.5 mt / 54.0 kNm
Stabilization width (standard/max.)	6.9 m x 7.3 m
Max. total width	1.9 m
Total weight (standard)	≈ 20 t

#### G PCJ170 E DPS-C

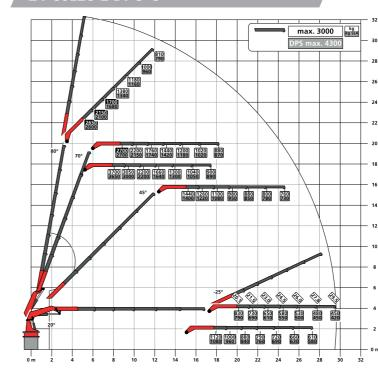


#### F PCJ125 E DPS-C

Total weight (standard)



#### E PCJ125 E DPS-C



13

#### **LIFTING CAPACITIES**

PCC 57.002 PCC 71.002 PCC 115.002 max. 30000 kg st4 max. 19100 kg st4 max. 17900 kg kg st4 20100 20100 20100 20100 max. 15600 kg sta max. 19100 kg SL4

## ADDITIONAL EQUIPMENT PALFINGER CRAWLER CRANE



#### Rams

 various types of rams – e.g. impact rams or vibration rams – can be fitted to suitably prepared crane models to ram foundations into position

#### Workman baskets

• to extend the possible applications, rigid and swivelling (+/-90°) workman baskets can also be used on the crane



#### Bulk material grab

 the robust bulk material grab is ideal for transporting bulk materials such as ballast, rubble and excavated earth and can also be used for light-duty digging

#### Timber grabs

• a timber grab is ideal for handling long goods



#### Pipe manipulator

• for positioning pipes and masts

#### Vacuum lifter

• ideal for lifting glass plates

## **EXPLORE THE HIGHLIGHTS VIA PALFINGER XR-APP**



#### Download App "PALFINGER XR"

- 1. Open "PALFINGER XR" App & click "AR Browser"
- 2. Scan a marker from this page to play feature videos



SCAN **J** 





SLEWING AND STABILITY

ADDITIONAL FORKS FOR TRANSPORT



LOADING & UNLOADING

PICK & CARRY / CARRY WITH LOAD



CONTAINER SHIFTING

WORKMAN BASKETS



#### PALFINGER CRAWLER CRANE SERVICE & TRAINING

#### We assist you from the very beginning — through the life of the product and beyond

At PALFINGER Crawler Crane, service and customer focus are a top priority. With our service support points around the world, we are always close by. Rapid, professional and straightforward support for technical questions is routine for us. We think and act in a way that is customer-oriented, flexible and efficient. Our highly qualified technicians with many years of experience handle every service call with motivation and enthusiasm and make dealing with your concerns their own personal mission.

The PALFINGER Crawler Crane service team is with you from the beginning. At the handover in our factory, you receive comprehensive initial training from our Training department. Our technicians are happy to assist you with your first jobs on site, so that you can gain confidence and become independent in handling the equipment as well as achieve your desired goals as efficiently as possible.

All repairs, services, annual inspections and training courses are carried out and coordinated by our Service and Training team.

training.railway@palfinger.com | railway-service@palfinger.com

## THE COMPANY PALFINGER

Established in 1932 and headquartered in Bergheim (Austria) the company has for many years been among the leading international manufacturers of innovative, reliable and efficient hydraulic lifting systems in the line of commercial vehicles and in the maritime field.

PALFINGER is the global market leader for loader cranes, timber and recycling cranes, marine cranes, wind cranes, hooklifts and railway systems. The acquisition of the globally operating Harding Group in 2016 also made PALFINGER the world's market leader in maritime lifesaving equipment. Moreover, the Company is a leading specialist in tail lifts and truck mounted forklifts. PALFINGER is committed to providing the best service in the industry.

PALFINGER has manufacturing and assembly sites in Europe, in CIS, in North and South America and Asia as well as over 5,000 sales and service centres located in over 130 countries across five continents.

With its 11,000 employees, PALFINGER has generated total sales of approx. EUR 1,616 million in 2018.

The three strategic pillars — innovation, internationalization and flexibility — have facilitated the global, profitable growth of the PALFINGER Group in previous years and will be consistently pursued in the future as well.

To allow for a prioritization of the challenges and opportunities of digital transformation, this time-tested strategy has been supplemented by a fourth pillar: PALFINGER 21st stands for new core competences, new approaches, new products, services and business models in the digital age.

PALFINGER's employees and the shared values of respect, learning and entrepreneurship are central elements in the implementation of this vision. PALFINGER will put its customers at the heart of all endeavours, even more so than in the past. Together with them, PALFINGER will continue to identify new requirements and develop efficient solutions.

TOGETHER WE ARE SHAPING THE FUTURE OF OUR CUSTOMERS' LIFTING SOLUTIONS.





#### KP-PCCM1+EN